Boxset Binging CRT 4

COLUMN AND A

Sky etcas

Gentleman

sky

ATLANT

MyQ









HEAD





UKI 0

VIR 1

CRI 18



VIR's

Ve las

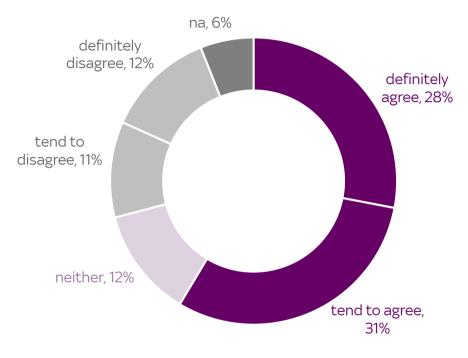
sky atlantic HD

The Loudest Voice

Our audience's journey to TV content is changing



"I often watch several episodes of a TV series in one sitting"





Source: TouchPoints 2018, All Adults 15+ excludes those not stated



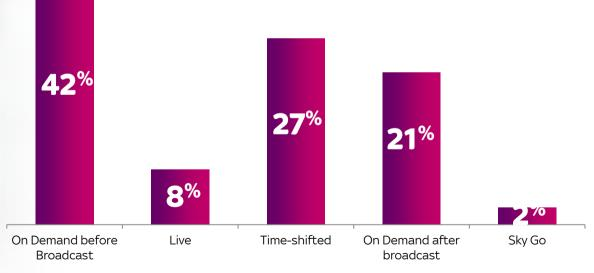




Source: BDRC Continental (diary study) Base: All viewing occasions (1074) Source: d.fferento/ogy qualitative research (2017)

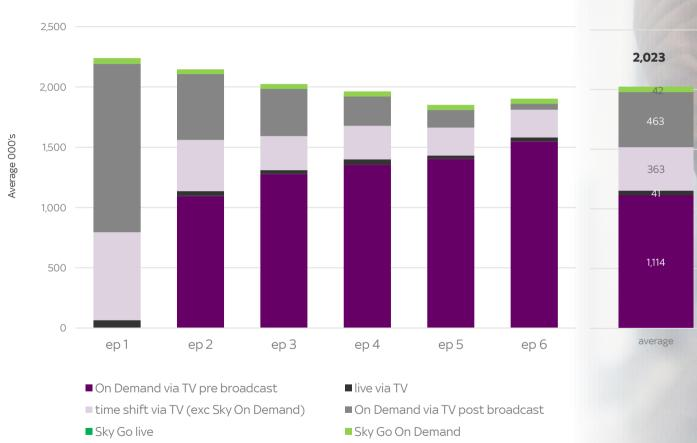


17 stacked Sky entertainment shows



Source: linear viewing is via BARB / Tech Edge (28 day viewing), pre broadcast viewing is from the BARB non linear database (BARB / TRP), Sky Go is from BARB Dovetail, based on 17 programmes

Save Me: viewing by platform

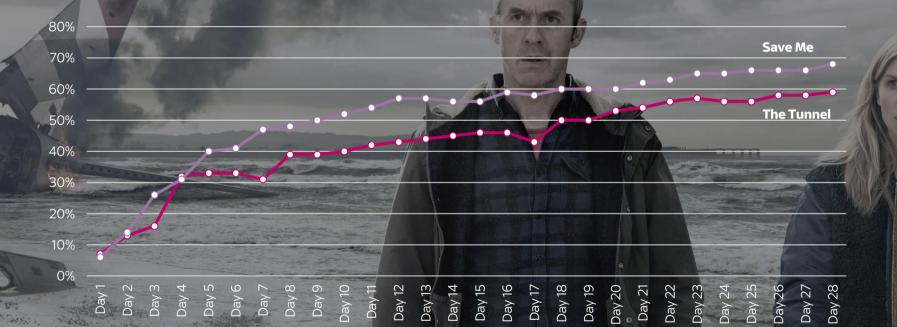


Source: live recorded and On Demand post tx is based on BARB / Tech Edge, on demand pre broadcast is based on BARB / TRP non linear database, Sky Go dased on BARB Dovetail report (one Individual per deice). All data is based on Individuals, time shift via TV may include some On Demand services if consume the TV e.g. Now TV and Sky Go via games console. Sky On Demand refers to Sky stb On Demand. Time shift and on demand (post broadcast is based on 28 day viewing) – time period is 28.02.18-15.04.18, average 000s are aggregate of all episodes

sky atlantic HD Save Me

Stacked content offers high frequency over a short period

% of VIEWELS who have seen last episode as a proportion of those seeing first episode



Source: live recorded and On Demand post tx is based on BARB / Tech Edge, on demand pre broadcast is based on BARB / TRP non linear database, Sky Go data is based on BARB Dovetail report. All data is based on Individuals, time shift via TV may include some On Demand services if consumed via the TV e.g. Now TV and Sky Go via games console. Sky On Demand refers to Sky stb On Demand. Time shift and on demand (post broadcast is based on 28 day viewing – not yet fully consolidated) – Save Me time period is 28.02.18-01.04.18, average 000s are aggregate of all episodes

sky atlantic HD The Tunnel



No.

Sons of Anarchy

55% of Season 1 'completers' did so within one week



Sons of Anarchy

Source: Sky viewing panel

90% of S1 Ep5 viewers were still watching by series 7



Sons of Anarchy

Source: Sky viewing panel

The average viewing period for any season was 11 days



Source: Sky viewing panel (1 season = 13 episodes)

Sons of Anarchy

The Opportunity

- Ideal for retail brands, accessing "stacked" content drives high frequency over a short period
- Premium Sky commissioned content across Sky Atlantic and Sky One
- Serving across big screens and clickable devices
- Opportunity to reach audiences harder to find in linear who like to consume content in Netflix binging fashion
- Access priced at £40 CPM for 30"
- Packages start at £20k for 500k impressions



Stacked Schedule

	JUL	AUG	SEP	ост	NOV	DEC
Warrior						
Crashing						
Pagan Peak						
Brassic						
8 Days						
The Loudest Voice						
Reluctant Landlord						
Temple						
City on a Hill						
Frayed						
Catherine the Great						
In the Long Run						
Key Calendar Events		1			1	
atlantic HD Star	Wimbledon Tour De France School Hols start	Aug Bank Holiday	New car regs Rugby WC	Oct Half Term Halloween		Black Friday – Cyber Monday Star Wars release

* Schedule subject to change and addition